
Queensland Government Statistician's Office



# Population by age and sex, regions of Queensland, 2023

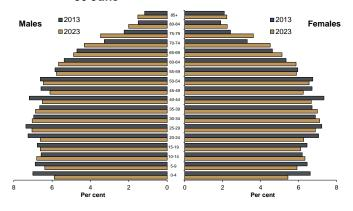
Source: ABS, Regional population by age and sex, released 29 August 2024, 11:30 am AEST

Note: Data for local government areas are based on the Australian Statistical Geography Standard, Third Edition (2021). Calculations are based on prerounded estimates.

#### Age structure

- The estimated resident population (ERP) of Queensland increased from 4,652,824 to 5,460,420 from 30 June 2013 to 30 June 2023, an average annual increase of 1.6%.
- The age structure within Queensland over the tenyear period has changed (Figure 1). In terms of population shares, the largest percentage point increase from 30 June 2013 to 30 June 2023 was in males aged 75–79 years (up 1.2 percentage points), while females aged 0–4 years had the largest percentage point decrease (1.2 percentage point).

Figure 1 Population by age and sex, Queensland, as at 30 June



## Median age

- In the ten years to 30 June 2023, the median age of Queensland's population increased by 1.8 years (from 36.7 years to 38.5 years). Over the same period, the median age of males increased from 35.9 to 37.6 years, and the median age of females increased from 37.4 to 39.2 years.
- There were large variations in age structure among Queensland's local government areas (LGAs) at 30 June 2023 (Figure 2). The highest median age was recorded in Hinchinbrook Shire LGA with 52.1 years and the LGA with the lowest median age was Cherbourg Shire LGA (23.2 years).

#### Child dependency ratio

- Queensland's 'child dependency ratio' (the ratio of children aged 0–14 compared with those of working age 15–64 years) decreased from 29.9% at 30 June 2013 to 28.4% at 30 June 2023.
- As at 30 June 2023, the LGA of Woorabinda Shire had the highest child dependency ratio with 64.8% and Diamantina Shire had the lowest (16.8%).

### Working-age population

- As at 30 June 2023, 64.7% of Queensland's population was within the working age population (those aged 15–64 years), a decrease from 66.5% as at 30 June 2013.
- As at 30 June 2023, Diamantina Shire LGA had the highest percentage of population within the working age range (74.3%). Fraser Coast Regional Council LGA had the smallest percentage of working—age population (54.8%).

#### People aged 65 years and over

- The percentage of Queensland's population aged 65 years and over as at 30 June 2023 was 17.0%, an increase of 3.4 percentage points from 30 June 2013 (13.6%).
- As at 30 June 2023, the percentage of population aged 65 years and over ranged from 30.4% in Fraser Coast Regional Council LGA to 3.5% in Weipa Town LGA.
- Queensland's 'aged dependency ratio' (ratio of those aged 65 years and over to the working ages of 15–64 years) increased from 20.5% as at 30 June 2013 to 26.3% as at 30 June 2023.
- As at 30 June 2023, Fraser Coast Regional Council LGA had the highest aged dependency ratio with 55.4%, while Weipa Town LGA had the lowest (4.9%).

#### Sex ratio

- There were 98.1 males for every 100 females in Queensland as at 30 June 2023, lower than the ratio of 99.4 as at 30 June 2013.
- As at 30 June 2023, the ratio of males to females in Queensland LGAs ranged from 146.1 males for every 100 females in Burke Shire LGA to 84.9 males for every 100 females in Aurukun Shire LGA.



Queensland Government Statistician's Office




Figure 2 Median age, Local Government Areas in Queensland, 30 June 2023

