Queensland Government Statistician's Office



Regional labour force - Darling Downs - Maranoa SA4, Sep 24

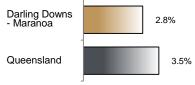
Source: ABS, Labour force, Australia, detailed, released 24 October 2024, 10:30 am (AEST)

Table 1 Labour force status, Darling Downs - Maranoa SA4

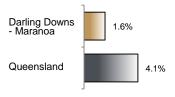
	Year ending			Annual change	
	Sep 23	Aug 24	Sep 24		
	— persons —			persons	%
Total employed	63,800	65,600	65,600	1,800	2.8
Total unemployed	2,000	1,000	1,100	-900	-44.9
Total labour force	65,800	66,500	66,700	900	1.3
Not in the labour force	40,600	41,200	41,200	600	1.5
Total persons 15+	106,400	107,800	107,900	1,500	1.4
Participation rate (%)	61.8	61.7	61.8		-0.0 (a)
Unemployment rate (%)	3.0	1.5	1.6		-1.4 (a)

(a) Percentage point change.

Employment growth, annual



Unemployment rate



Key data

Employment (annual change)	↑ 2.8%
Unemployment rate	1.6%
Unemployment rate (annual change)	
Participation rate	61.8%

ppt = percentage point

Main findings

Note: Due to the high standard errors associated with regional labour force direct survey estimates, the ABS and QGSO recommend using 12-month averages to reduce the volatility of the underlying original data.

All data in this brief are based on 12-month moving averages of direct survey estimates.

- The number of employed persons in Darling Downs -Maranoa SA4 in September 2024 was 65,600 persons, an increase of 1,800 employed persons, or 2.8% over the year (Figure 1).
- The unemployment rate in Darling Downs Maranoa SA4 in September 2024 was 1.6 per cent, a decrease of 1.4 percentage points over the year. The unemployment rate for this area was the lowest of all 19 SA4s within Queensland (Figure 2).
- The participation rate in Darling Downs Maranoa SA4 in September 2024 was 61.8 per cent, unchanged over the year (Table 1).

SA4 = Statistical Area Level 4 (ASGS 2016 edition)

Notes (refer to website for more detailed notes):

Data for Queensland as a whole are provided for reference purposes only.

The labour force statistics presented in this brief are on a sample basis and will include a sampling error.

Totals may differ due to rounding. Figures are rounded to nearest 100 persons. Calculations are based on pre-rounded figures.

Figure 1 Annual change in employment, Darling Downs - Maranoa SA4

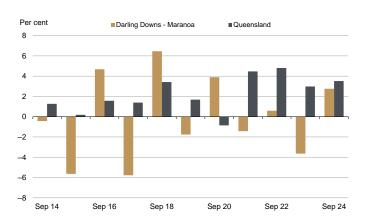


Figure 2 Unemployment rate by SA4, September 2024

